







MANUFACTURER OF HIGH QUALITY MARINE WATERMAKERS.

Our history

Established in 1998, Schenker is a leading manufacturer of high quality watermakers based on our patented Energy Recovery System. The company prides itself on its continuous investment in research and development, providing its customers with unsurpassed technical solutions.

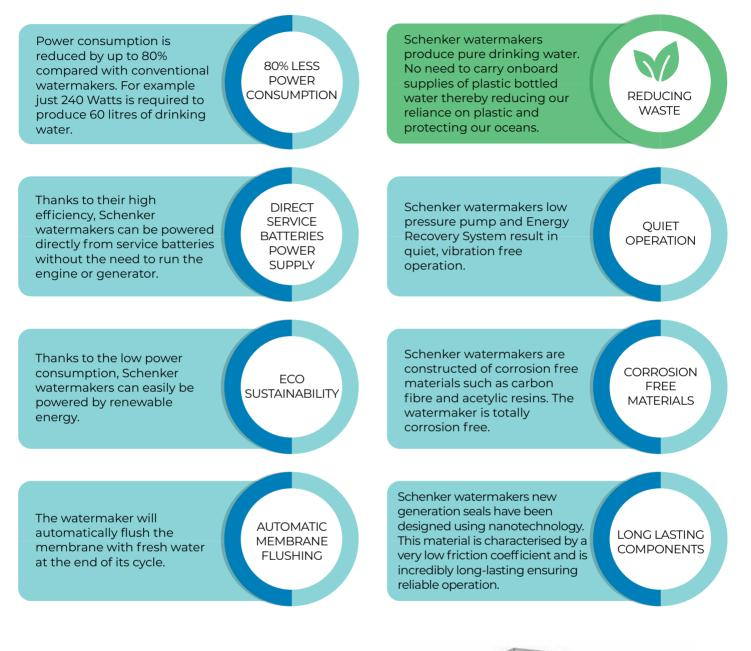
Our mission

Provide high quality and innovative products that meet our customer needs. Provide excellent service and on-going support through our network of international representatives. Provide energy efficient, simple and reliable solutions for making water.

Our innovation

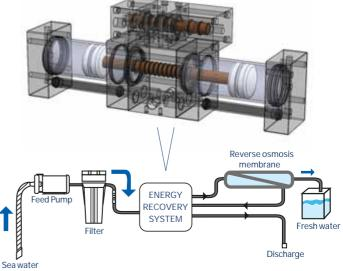
Schenker uses a low-pressure feed pump. The pressure is then increased using our new patented Energy Recovery System, powered by the waste water from the reverse osmosis process. This reduces the power consumption by up to 80% compared with conventional watermakers.

Why choose a Schenker watermakers?



WORKING PRINCIPLE

Schenker uses a low-pressure feed pump. The pressure is then increased using its new, patented Energy Recovery System powered by the waste water from the reverse osmosis process.. This results in very high-energy efficiency with typical power consumption of only 4 Watts per litre of drinking water produced.



Designed to be

Schenker watermakers are simple, quiet, compact, efficient and fully automatic.

A Schenker watermaker will allow you to extend your cruising duration and increase your independence from marinas, allowing you to enjoy more time on the water.

Schenker's three-year warranty is backed up by our international network of sales and service representatives.



different.







Which model of new generation Schenker watermakers should I choose?

Schenker watermakers are available in three models types: The Zen, Smart and Modular.

All units incorporate Schenker's power saving Energy Recovery System.and high quality materials.

The new compact Zen, with its clean looks, ultra-flat design and minimal external fittings, is a perfect choice where onboard space is limited or you want the latest in watermaker design. Alternatively the more traditional Smart design, with its single

long membrane and separate components, will appeal if more onboard space is available. Finally the Modular's split membranes provide a more compact unit for higher outputs of up to 500 litres per hour. The Zen, Smart and Modular units can be supplied with a choice of either the Basic, Digital or Touch control panels. SMALL, LARGE OR XLARGE What size of watermaker should choose?

> We all have varying water needs aboard, ranging from 30 to 50 litres per day per person. Your ideal watermaker should provide the daily fresh water needs of the boat in about three to four hours. For example, a yacht with 5 persons onboard may need about 200 litres per day. This could be produced by a Zen 50 watermaker in four hours.

> > DC OR AC ?

Should I choose a dc or ac watermaker?

All Schenker watermakers are fitted with an Energy Recovery System, reducing the power consumption by up to 80% compared with conventional watermakers . The 30 and 50 litre per hour units are available in DC only. Units from 60 to 150 litres per hour are available in both DC and AC, and the higher output units are AC. The quiet operation of Schenker's watermakers allows you to opt for a smaller output unit that can operate for longer periods to produce the amount of water you need.

Our watermakers





Wiki, a compact, portable, energy-efficient, Italian-designed watermaker. It doesn't require installation and can be put into operation in a few minutes, by connecting the pipes through practical quick-coupling fittings. 12-24 VDC, low power (110W), easy setup.





Quiet, small, light, efficient, affordable. Can be installed horizontally or upright. Very compact, fitting the smallest of spaces.

RANGE 30 - 50 - 100 - 150 litres/hour





The ZEN Twin is based on two independent watermakers, offers the possibility to operate both or just one machine.

RANGE 200 - 300 litres/hour

Our watermakers





Light, single membrane. The ideal solution for those who prefer a simple and essential system.

RANGE 30 - 60 - 80 - 100 litres/hour



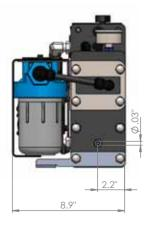


A very compact unit. Choice of output range to satisfy all needs.

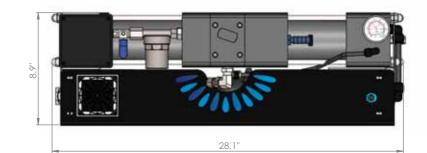
RANGE 35 - 60 - 100 - 150 230 - 300 - 500 litres/hour











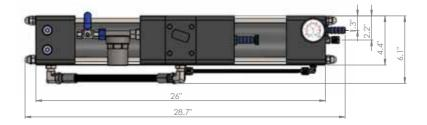


ZEN 30 lit/h Gal/h 7.9	
F Power Supply 12 / 24 V	
Consumption 110 Watt	
Weight 48.5 lbs	1/4 PERSONS OCEAN ROWING BOATS (INFLATABLE BOAT 30/40 FEET SAILBOAT 25/35 FEET CATAMARAN 25/35 FEET POWERBOAT
Second Se	BOATS BOAT SAILBOAT CATAMARAN POWERBOAT




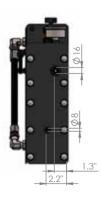





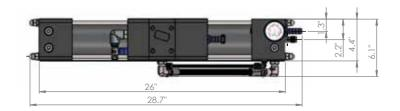






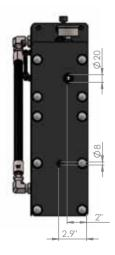















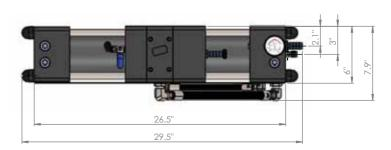












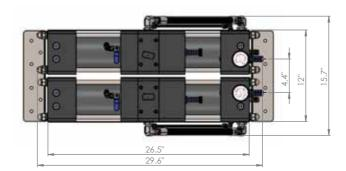












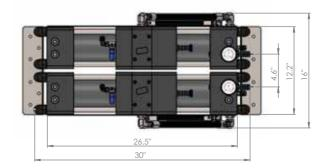







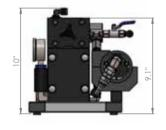


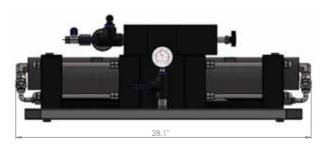





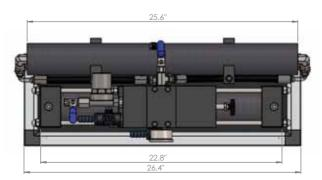






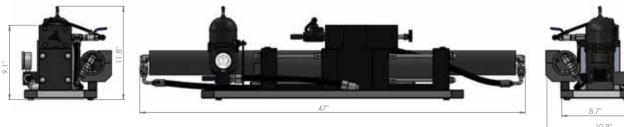




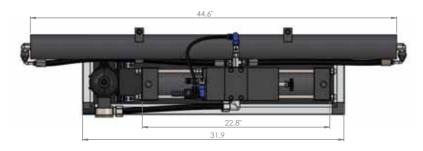






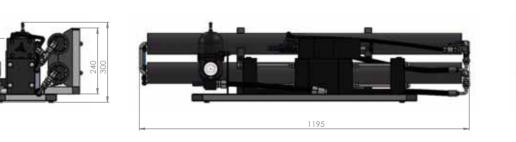




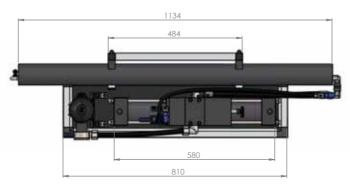








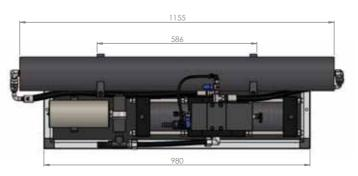







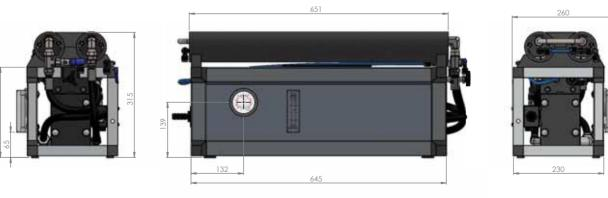


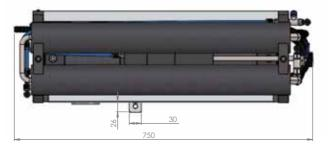






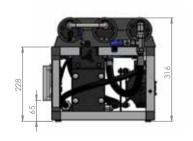




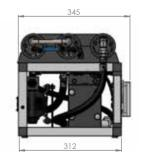








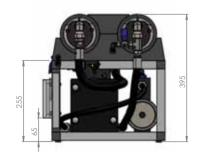


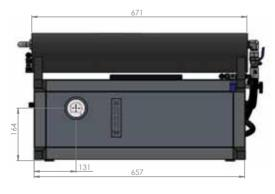


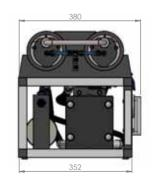









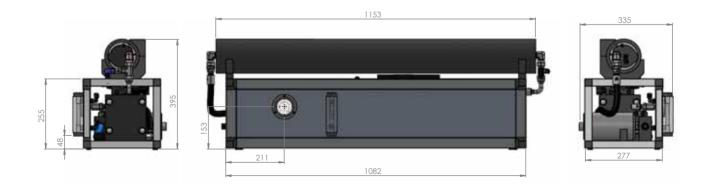








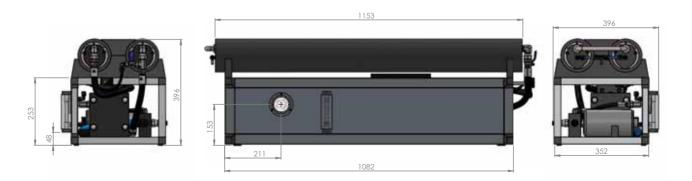









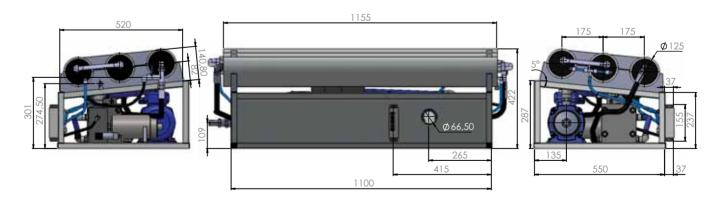


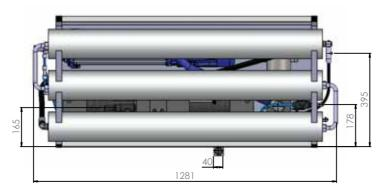






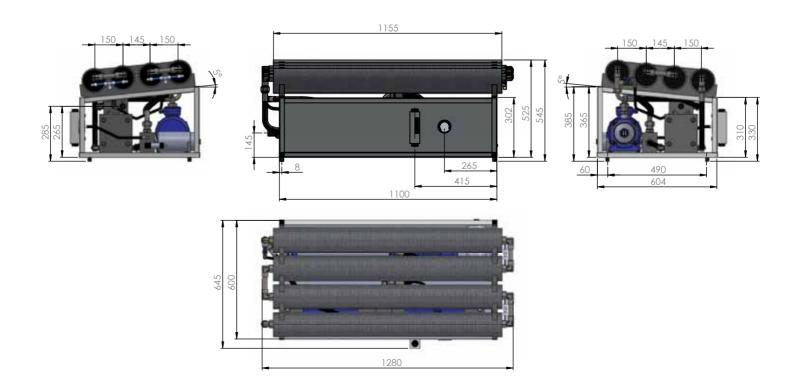












Remote panels

BASIC



Functions:

- Start/stop
- Back flush
- Timer

Dimension: 3.9" x 2.6"

Avaialable for:

- Zen 30, 50, 100, 150
- Smart 30, 60, 80, 100
- Modular 35, 60, 100

DIGITAL



Functions:

- Remote Start/Stop
- Timer
- Automatic flushing
- Intensive flushing
- Periodic flushing
- Hours counter
- Automatic start up
- Assisted maintenance
- Salinity monitoring (optional)
- Control from tank level switches

Dimension: 5.3" x 4.5"

Avaialable for:

- Smart 30, 60, 80, 100
- Modular 35, 60, 100, 150, 230, 300, 500

TOUCH



Functions:

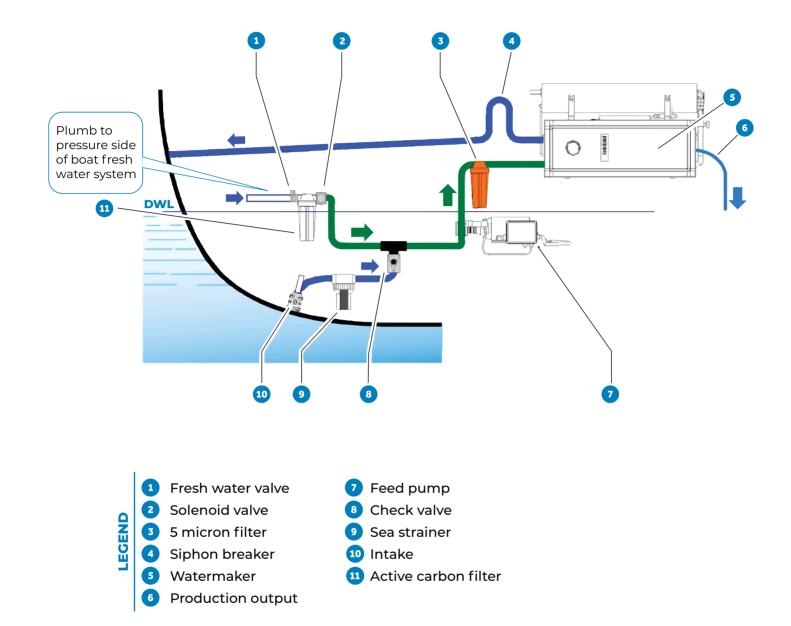
- Remote Start/Stop
- Timer
- Automatic flushing
- Intensive flushing
- Periodic flushing
- Hours counter
- Automatic start up
- Assisted maintenance
- Salinity monitoring (optional)
- Flow meter (optional)
- Pressure meter (optional)
- Control from tank level switches

Dimension: 4.7" x 3.2"

Avaialable for:


- Zen 100, 150
- Zen twin 200, 300
- Smart 30, 60, 80, 100
- Modular 35, 60, 100, 150, 230, 300, 500

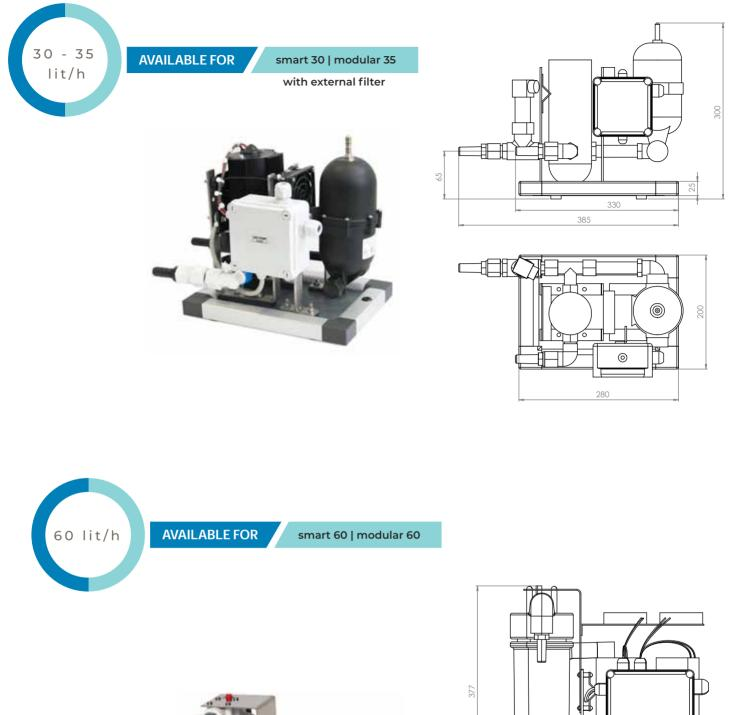
Typical installation



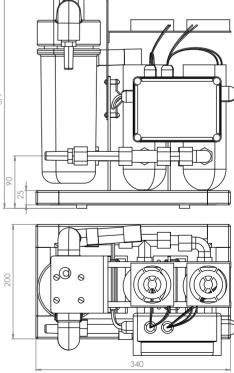
Feed pumps


All watermakers in the 30-150 litres per hour range are fitted with a single feed pump. A choice of pump configurations offers flexible options when space is limited.



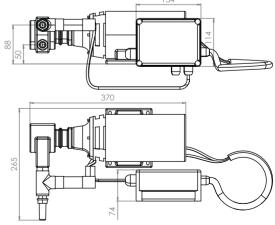


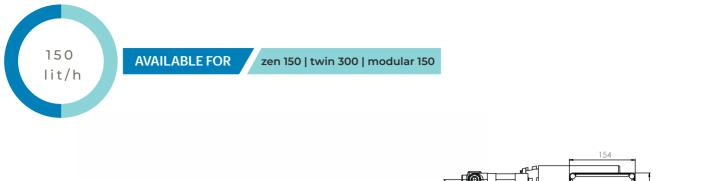


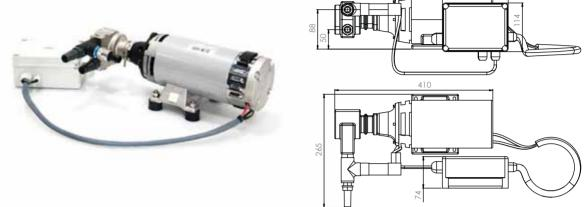











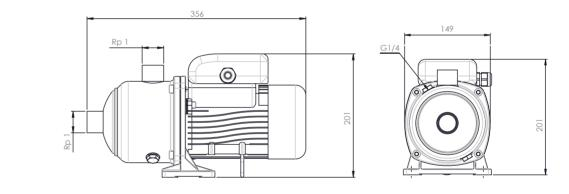




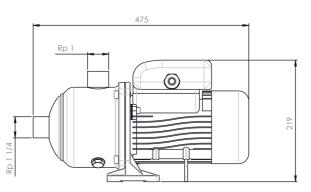
Prepumps

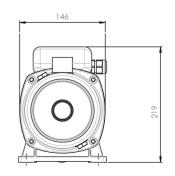












notes



A Cruising Equipment Company for Real Cruisers™

CRUISEROWATERANDPOWER.COM

THE SCHENKER DISTRIBUTOR FOR THE UNITED STATES AND MEXICO

2448 Carroll Lane, Escondido, CA 92027 Sales & Technical Support: 619-609-3432 | Manufacturing & Shipping:619-990-6696 info@cruiserowater.com







The texts, the photographs and the drawings used in this brochure are the exclusive property of Schenker Italia S.r.L. and cannot be reproduced without explicit written authorisation. The descriptions and the technical data in this brochure should be considered for guidance only. Schenker Italia reserves the right to vary and modify them at any time without prior notice